
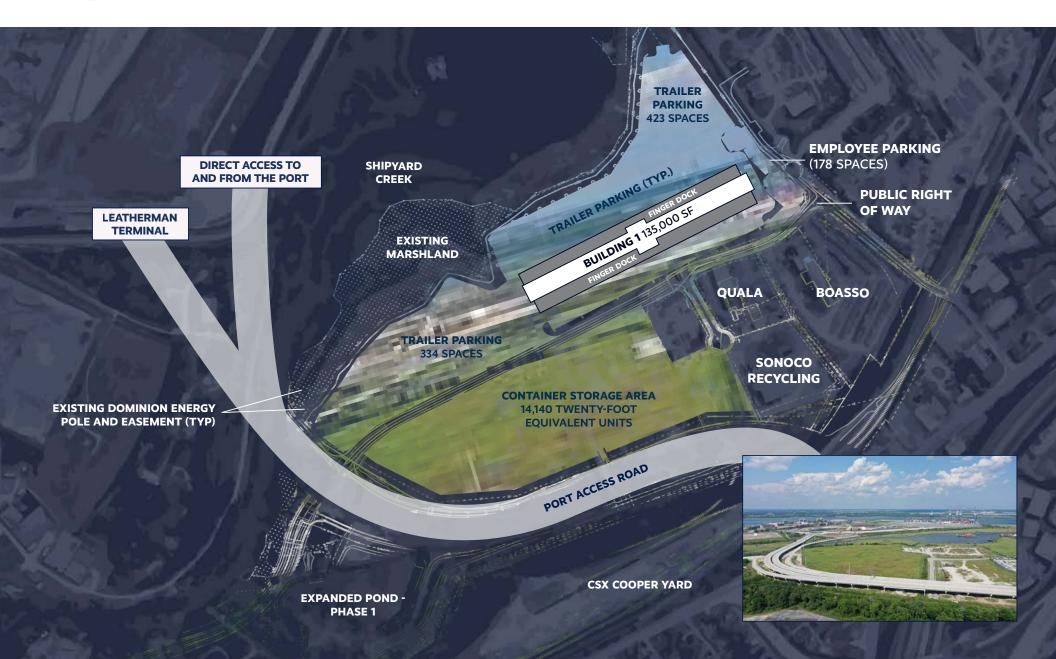
SHIPYARD CREEK

LOGISTICS CENTER | NORTH CHARLESTON, SC



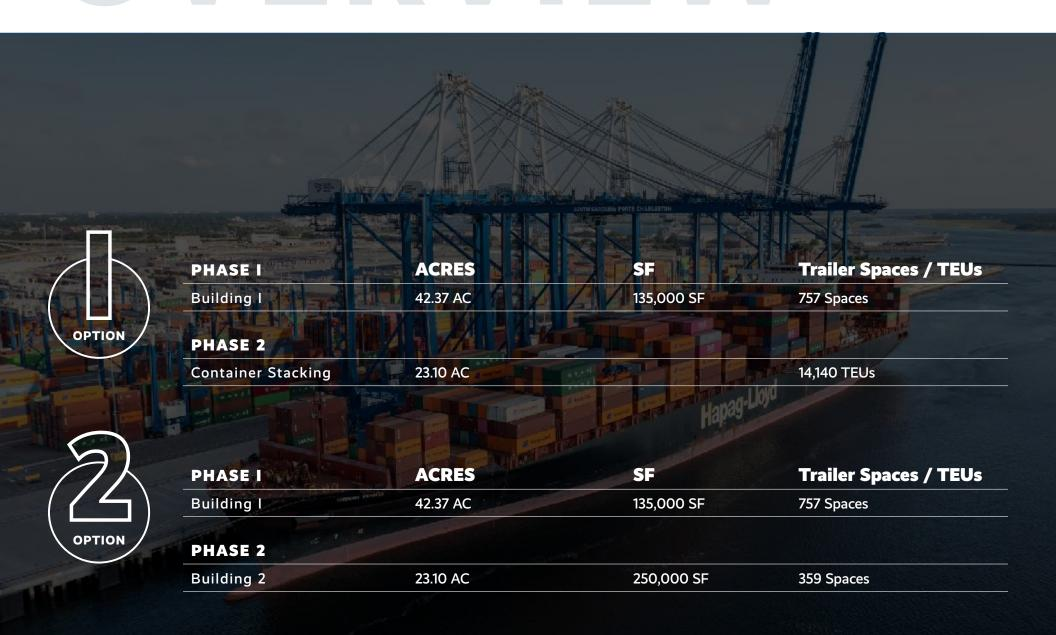
STICKE PLAN



OPTION 2 E PLAN



SHIPYARD CREEK



SUMMARY SPECS E

OPTION I SPECIFICATIONS - ENTIRE SITE	
SITE SIZE	64.67 AC
BUILDING	135,000 SF
TYPE	Cross-Dock
CLEAR HEIGHT	28'
COLUMN SPACING	50' x 50' Interior
DOCK DOORS	144 (9' x 10')
FINGER DOCKS	2 (5,000 SF Each)
DRIVE-IN DOORS	2 (14' x 16')
TRUCK COURT	140' (100% Concrete)
TRAILER SPACES	757
TEUs	14,140
AUTO PARKING	178 Spaces
AIR CHANGES	As needed per BMS
SPRINKLER	ESFR
SLAB	7" Reinforced
OFFICE	5,000 SF
ROOF	45 Mil, 20 Year Warranty
ELECTRICAL USAGE	4,000 Amps
OTHER	10 Mil Vapor Barrier Footers, Slab Warehouse Interior Walls Painted Vapor Mitigation System (Fans, Louvers, Sensors)

OPTION II SPECIFICATIONS - WEST SIDE ONLY	
SITE SIZE	23.10 AC
BUILDING	250,000 SF
TYPE	Cross-Dock
CLEAR HEIGHT	36'
COLUMN SPACING	53' x 50' Interior, 60' at Speed Bays
DOCK DOORS	134 (9' x 10')
DRIVE-IN DOORS	1 (14' x 16')
TRUCK COURT	140' (100% Concrete)
TRAILER SPACES	359
TEUs	-
AUTO PARKING	164 Spaces
AIR CHANGES	As needed per BMS
SPRINKLER	ESFR
SLAB	7" Reinforced
OFFICE	7,000 SF
ROOF	45 Mil, 20 Year Warranty
ELECTRICAL USAGE	4,000 Amps
OTHER	10 Mil Vapor Barrier Footers, Slab Warehouse Interior Walls Painted Vapor Mitigation System (Fans, Louvers, Sensors)

OPTION 1 DERING



LOCATION E RIVER E LA CONTROL DE LA CONTROL



CHARLESTON PORT—ORMATION

The Hugh K. Leatherman Terminal is operated by the South Carolina Ports Authority and opened in 2021. Located directly adjacent to Shipyard Creek Logistics Center, the terminal is part of a \$2 Billion infrastructure investment that will enable South Carolina Ports to handle growing cargo volumes and the largest vessels calling on the East Coast. The Terminal will increase Port throughput by 2.4M TEUs when fully completed, and ensure South Carolina remains globally competitive for decades to come.

FIVE SHIP TO SHORE CRANES

WITH 169' LIFT HEIGHT AND 228' OUTREACH

NEWEST TERMINAL TO OPEN

IN THE U.S.

REFRIGERATED CONTAINER YARD

NEW OPERATING SYSTEM


DEEPEST PORT CHANNEL

ON THE EAST COAST AT 52 FEET









JOHN KNOX PORTER

CEO

M: (404) 229-4852

E: JohnKnoxPorter@Cap.Partners

